SUPPORTING INFECTIOUS DISEASE RESEARCH

## Monoclonal Anti-Cryptosporidium parvum Oocyst Wall, Clone 17G5.23 (produced in vitro)

## Catalog No. NR-14813

This reagent is the tangible property of the U.S. Government.

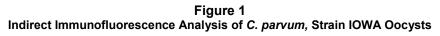
**Product Description:** Mouse monoclonal antibody against purified protein from *Cryptosporidium parvum* (*C. parvum*) oocyst wall was produced *in vitro* from hybridoma clone 17G5.23.

## Lot: 59546424

## Manufacturing Date: 10DEC2010

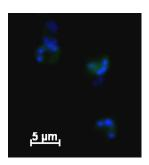
TEST	SPECIFICATIONS	RESULTS
Antibody Isotype Determination	Report results	lgMκ
Functional Activity by Indirect Immunofluorescence Assay (IFA) <sup>1</sup> NR-14813 Secondary antibody alone	Report results Report results	Weak diffuse fluorescence observed (Figure 1A) No fluorescence observed (Figure 1B)
Sterility	0.22 µm filter-sterilized	0.22 µm filter-sterilized

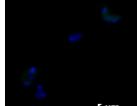
<sup>1</sup>Unfixed oocysts of *C. parvum*, strain IOWA were stained with a 1:150 dilution of NR-14813 followed by Alexa Fluor<sup>®</sup> 488 goat anti-mouse IgM (Invitrogen<sup>™</sup> A-21042), resulting in green fluorescence localized to the oocyst wall. Sporozoite nuclei were stained (blue) with 4',6-diamidino-2-phenylindole (DAPI).



A: NR-14813

B: Secondary antibody only





<u>,5 μm</u>

Date: 03 JUN 2011

Signature:

Title:

Technical Manager, BEI Authentication or designee

ATCC<sup>®</sup>, on behalf of BEI Resources, hereby represents and warrants that the material provided under this certificate has been subjected to the tests and procedures specified and that the results described, along with any other data provided in this certificate, are true and accurate to the best of ATCC<sup>®</sup>'s knowledge.



 $ATCC^{\circ}$  is a trademark of the American Type Culture Collection. You are authorized to use this product for research use only. It is not intended for human use.

BEI Resources www.beiresources.org E-mail: <u>contact@beiresources.org</u> Tel: 800-359-7370 Fax: 703-365-2898