

Certificate of Analysis for NR-10183

Monoclonal Anti-Shiga Toxin 2 Subunit B, Clone 5A5-E7 (immunoglobulin G, mouse)

Catalog No. NR-10183

This reagent is the tangible property of the U.S. Government.


Product Description: Antibody Class: IgG

Mouse monoclonal antibody prepared against the B subunit of Shiga-like toxin 2 from *Escherichia coli* (*E. coli*) was purified from mouse ascites by protein G affinity chromatography.

Lot: 58209699 Manufacturing Date: 15SEP2008

TEST	SPECIFICATIONS	RESULTS
Appearance	Clear and colorless	Clear and colorless
SDS-PAGE (SYPRO Orange densitometer scan)	Dominant band ~ 150 kDa > 95% pure	Dominant band ~ 150 kDa > 95% pure¹ (Figure 1)
Concentration by Bicinchoninic Acid Protein Assay	1 mg/mL ± 5%	1 mg/mL
Functional Activity ELISA titer Recombinant shiga toxin type 2 subunit B ² Shiga toxin type 2	Report results Report results	Reactivity greater than control (Figure 2A) Reactivity greater than control (Figure 2B)
Sterility	Filter sterilized (0.22 µM filter)	Filter sterilized (0.22 µM filter)

¹Lower mass band represents uncomplexed IgG heavy chain.

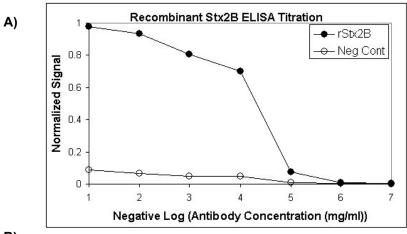


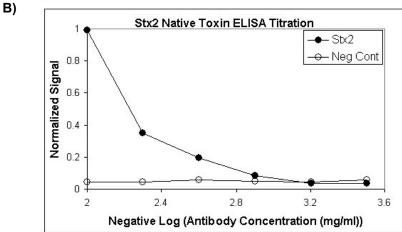
Biodefense and Emerging Infections Research Resources Repository P.O. Box 4137 Manassas, VA 20108-4137 USA www.beiresources.org 800-359-7370

²BEI Resources NR-4677.

Certificate of Analysis for NR-10183

Figure 2





Date: 17 DEC 2008 **Signature:** Signature on File

Title: Technical Manager or designee, BEI Authentication

ATCC®, on behalf of BEI Resources, hereby represents and warrants that the material provided under this certificate has been subjected by the contractor to the tests and procedures specified and that the results described, along with any other data provided in this certificate, are true and accurate to the best of ATCC®'s knowledge.

ATCC® is a trademark of the American Type Culture Collection.

You are authorized to use this product for research use only. It is not intended for human use.

Fax: 703-365-2898

800-359-7370