SUPPORTING INFECTIOUS DISEASE RESEARCH

Shiga Toxin Type 2 Toxoid, Recombinant from Escherichia coli

Catalog No. NR-4676

This reagent is the tangible property of the U.S. government.

Product Description: NR-4676 is a recombinant toxoid of Shiga toxin type 2 (Stx2) with genetic mutations (Y77S, E167Q and R170L; based on the recombinant sequence) in the catalytic A subunit which render the protein non-toxic. The recombinant protein was expressed in *Escherichia coli* and purified by nickel affinity chromatography.

Lot: 59062961

Manufacturing Date: 05JUN2011

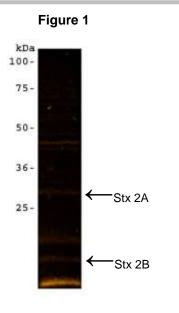
TEST	SPECIFICATIONS	RESULTS
Appearance	Clear and colorless, no particulate matter	Clear and colorless, no particulate matter
SDS-PAGE (SYPRO Orange densitometry)	Dominant bands of expected size: Stx2A: 33.1 kDa Stx2B: 8.6 kDa	Dominant bands of expected size (Figure 1): Stx2A: ~ 33 kDa Stx2B: ~ 8 kDa
SELDI-TOF Mass Spectrometry	Measured mass within 5% of expected mass based on amino acid sequence: Stx2A: 33074 Da Stx2B: 8640 Da	Measured mass within 0.1% of expected mass based on amino acid sequence: Stx2A: 33394 Da Stx2B: 8596 Da
SELDI-TOF Mass Spectrometry of Trypsin Digest	> 50% of total residues accounted for in peptides of expected mass	Stx2A: 56% of total residues accounted for in peptides of expected mass Stx2B: Resistant to trypsin digestion
Concentration by Bicinchoninic Acid Protein Assay	0.05 mg/mL ± 5%	0.05 mg/mL
Functional Activity by Western Blot Analysis ¹ NR-4676 Carbonic anhydrase	Reactive Non-reactive	Reactive (Figure 2) Non-reactive
Cytotoxicity in Vero Cells (48 hours) NR-4676 Stx2	≥ 10 ⁴ or more less toxic than holotoxin Report results	Non-cytotoxic at 1 x 10^{-7} M (Figure 3) CD ₅₀ ~ 1 x 10^{-14} M
Sterility	0.22 µm filter-sterilized	0.22 µm filter-sterilized
Endotoxin Content (Limulus Amoebocyte Lysate assay)	Report results	≤ 25 EU per mg protein

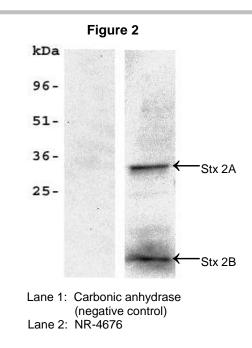
¹Rabbit polyclonal antibody to Stx2

b|**e**|**i** resources

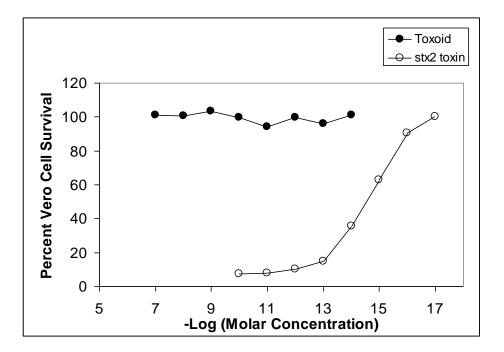
Certificate of Analysis for NR-4676

SUPPORTING INFECTIOUS DISEASE RESEARCH









Certificate of Analysis for NR-4676

SUPPORTING INFECTIOUS DISEASE RESEARCH

Date: 17 OCT 2011

Signature: Dorothy C. Young

Title: Technical Manager, BEI Authentication or designee

ATCC[®], on behalf of BEI Resources, hereby represents and warrants that the material provided under this certificate has been subjected by the contractor to the tests and procedures specified and that the results described, along with any other data provided in this certificate, are true and accurate to the best of ATCC[®]'s knowledge.

ATCC[®] is a trademark of the American Type Culture Collection. You are authorized to use this product for research use only. It is not intended for human use.

